Soft stimulation and induced seismicity

Ernst HUENGES, Arno ZANG, Kwang Yeom Kim, and the DESTRESS-team

GFZ Potsdam, huenges@gfz-potsdam.de







How Do We Define Soft Stimulation?



Soft stimulation is a collective term for geothermal reservoir stimulation techniques. It aims to achieve enhanced reservoir performance while minimizing environmental impacts including induced seismicity. Soft stimulation includes techniques such as cyclic / fatigue, multi-stage, chemical and thermal stimulation.



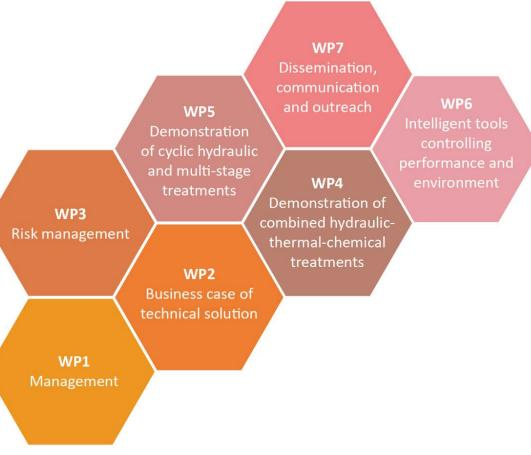


DESTRESS

DESTRESS demonstrates methods of enhanced geothermal systems (EGS). The aim is to expand knowledge and to provide solutions for a more economical, sustainable and environmentally responsible exploitation of underground heat. DESTRESS will improve the understanding of technological,

business and societal opportunities and risks related to geothermal energy. Existing and new project sites have been chosen to demonstrate the DESTRESS concept.

The demonstration sites are using **soft stimulation** treatments to minimise environmental hazards.







Participating Countries and Demonstration Sites

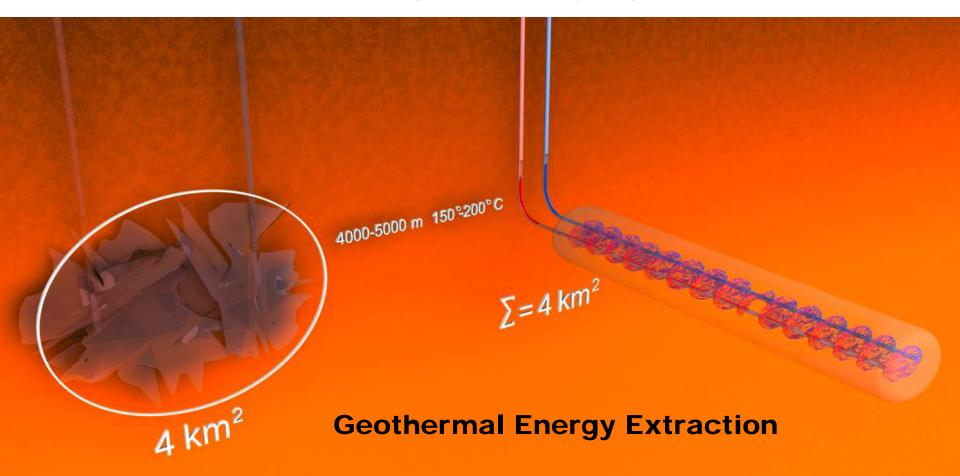


GEMEINSCHAFT

Helmholtz-Zentrum

POTSDAM

Motivation: Basel massive stimulation 2006 (left), and controlled, multi-stage fracturing (right)

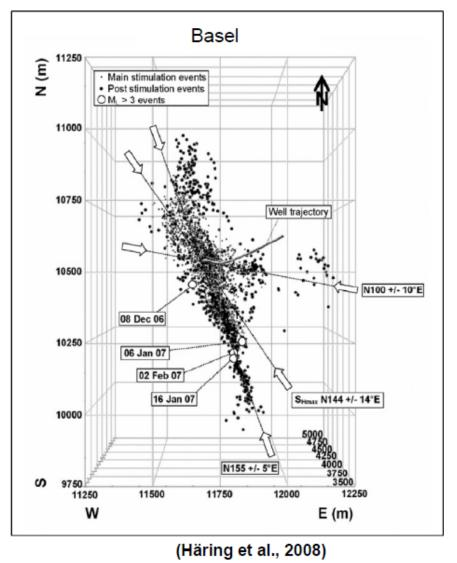


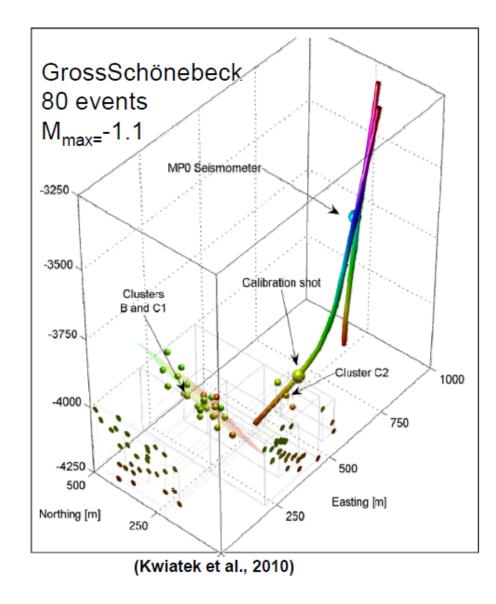
Meier et al. 2015, WGC





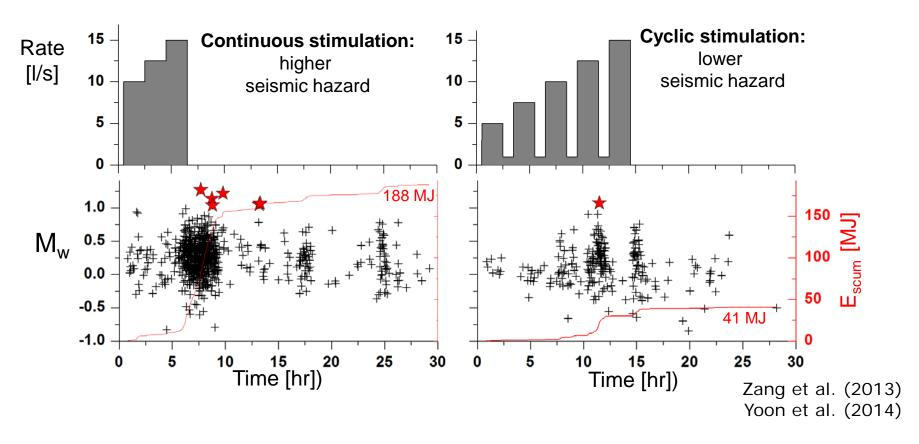
Induced seismicity in Basel and Groß Schönebeck







Induced Seismicity – Mitigation Strategy

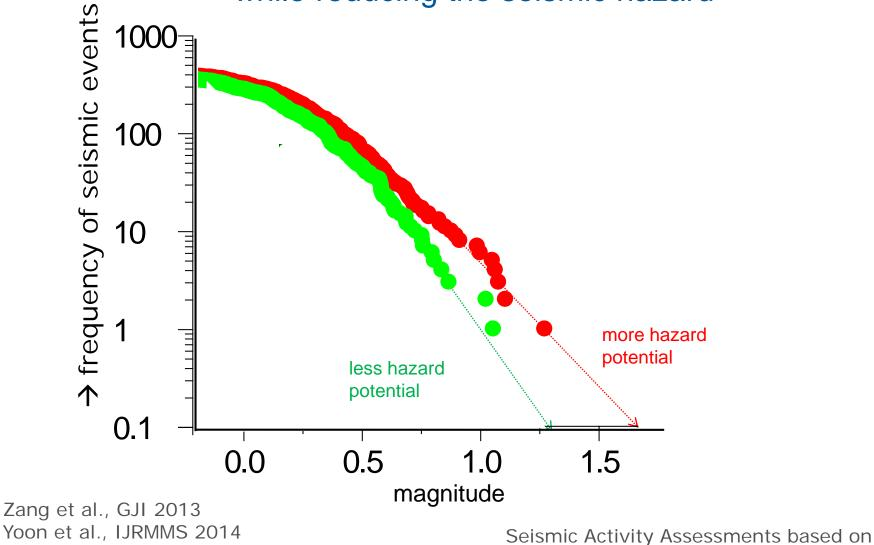


•Modelled stimulation scenarios to enhance hydraulic productivity while reducing number and magnitude of induced events





Refined stimulation treatments to enhance hydraulic productivity while reducing the seismic hazard



GFZ Helmholtz-Zentrum

Huenges & DESTRESS-Team Schatzalp 14-17 March 2017

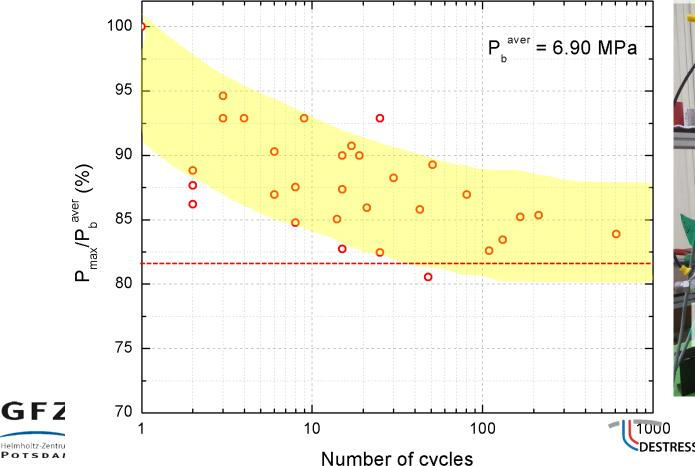
Soultz-sous-Forêts data



Preliminary Results from labscale HF test @



- Breakdown pressure lowering effect in cyclic injection
 - Only tensile fracturing, hydrostatic condition and intact rock material are considered in Lab. hydraulic fracturing tests.
 - Average breakdown pressure is measured by several continuous injection tests with cylindrical granite specimen.
 - For cyclic fracturing test, more cycles seem to lower down the breakdown pressure at 80% of continuous injection (given same constant injection rate)





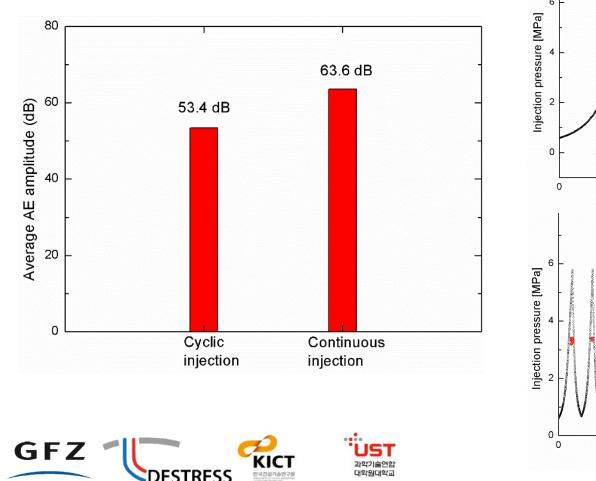


Preliminary Results from labscale HF test @ <



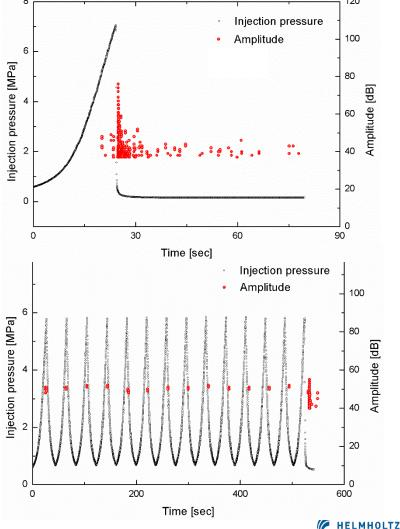
GEMEINSCHAFT

- Lower max. induced seismicity in cyclic injection
 - In spite of not sufficient number of cases, slight lowering of max. level of induced seismicity while fracturing can be observed in cyclic injection.
 - This effect needs to be confirmed through further experiments considering differential stress condition for field application.



Helmholtz-Zentrum

POTSDAM



Huenges & DESTRESS-Team Schatzalp 14-17 March 2017

The Geothermic Fatigue Hydraulic Fracturing Experiment at Äspö Hard Rock Laboratory

Concept in Zang et al. 2013, Experiment in June 2015 by GFZ and KIT

- 1. Hydraulic fracturing in 28 m long, horizontal borehole F1
- 2. Monitoring at 410 m depth: AE, seismic and electro-magnetic (KIT)
- 3. Validation of fracture path by modeling, and excavation



(a) Flushing borehole F1



(b) Roof installation of AE sensor Zang et al. 2017 GJI



Äspö-Experiment, The concept

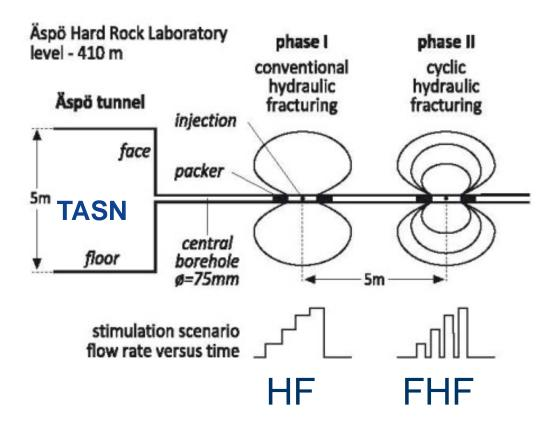




GFZ

Helmholtz-Zentrum

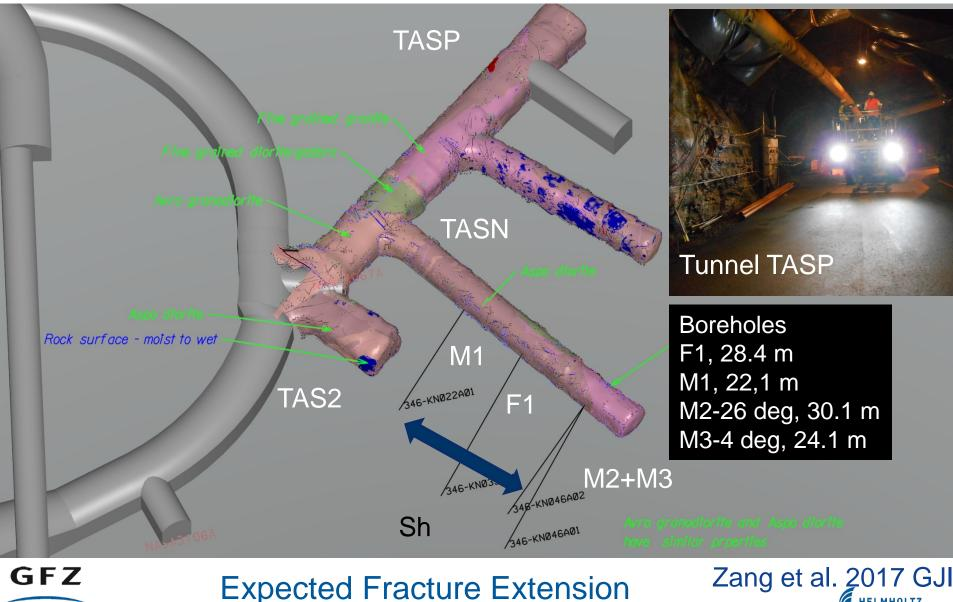
POTSDAM



Conventional (HF) versus fatigue (FHF) hydraulic fracturing in situ test Zang et al. 2017 GJI



Hydraulic fracturing (F1) and monitoring boreholes (M1-M3) drilled from TASN



Huenges & DESTRESS-Team Schatzalp 14-17 March 2017

GEMEINSCHAFT

Helmholtz-Zentrum

POTSDAM

Hydraulic fracturing at Äspö HRL, June 2015

Hydraulic fracture monitoring in hard rock 795

Table 2. Overview about the six hydraulic fractures of the *in situ* experiments with start and stop times (in UTC), depth of testing interval, rock type, injection style, and company name performing the test. The fatigue concept is simulated in experiment HF3 (progressive injection) and in experiment HF5 (pulse injection). Hydraulic results include fracture breakdown pressure (P_c), reopening pressure (P_r) and horizontal minimum stress (S_h). S_h is determined from the instantaneous shut-in pressure (ISIP). P_r is measured at the first refrac (RF) of each treatment.

| Experiment | Date | Start | Stop | Mid test interval [m] | Rock type | Injection style | P_c [MPa] | P_r [MPa] | S _h [MPa] | Company |
|------------|--------------------|----------------|--|-----------------------|-----------|-----------------|------------------|-------------|----------------------|---------|
| HF1 | June 3 | 9:40 13:44 | 10:17 ^a 15:30 ^a | 25.0 | AG | Continuous | 13.1 | 8.9 | 8.3 | MeSy |
| HF2 | June 4 | 07:15 | 8:57 | 22.5 | AG | Continuous | 10.9 | 6.7 | 8.6 | MeSy |
| HF3 | June 4 | 12:07 | 13:13 | 19.0 | AG | Progressive | 9.2 | 8.8 | 9.2 | MeSy |
| HF4 | June 9 | 12:29 | 13:44 | 13.6 | fgDG | Continuous | 10.6 | 9.0 | 8.5 | ISATech |
| HF5 | June 10 | 12:49 | 14:02 | 11.3 | fgDG | pulse | 9.0 ^c | 8.6 | 7.5 | ISATech |
| HF6 | June 11 June 12 | 13:17 07:15 | 14:10 ^b 8:38 | 4.8 | fgG | Continuous | 11.3 | 4.8 | 8.1 | ISATech |

^{*a*}Interruption due to impression packer test.

^bUnderground time limit was exceeded, operation resumed next day.

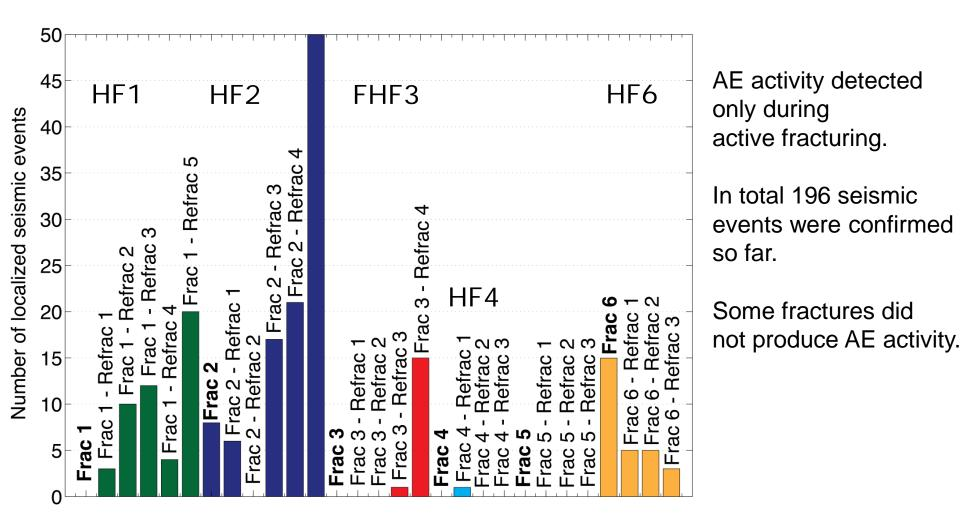
^cDetermined during third cycle.



Zang et al. 2017 GJI



In-Situ Results AE-network

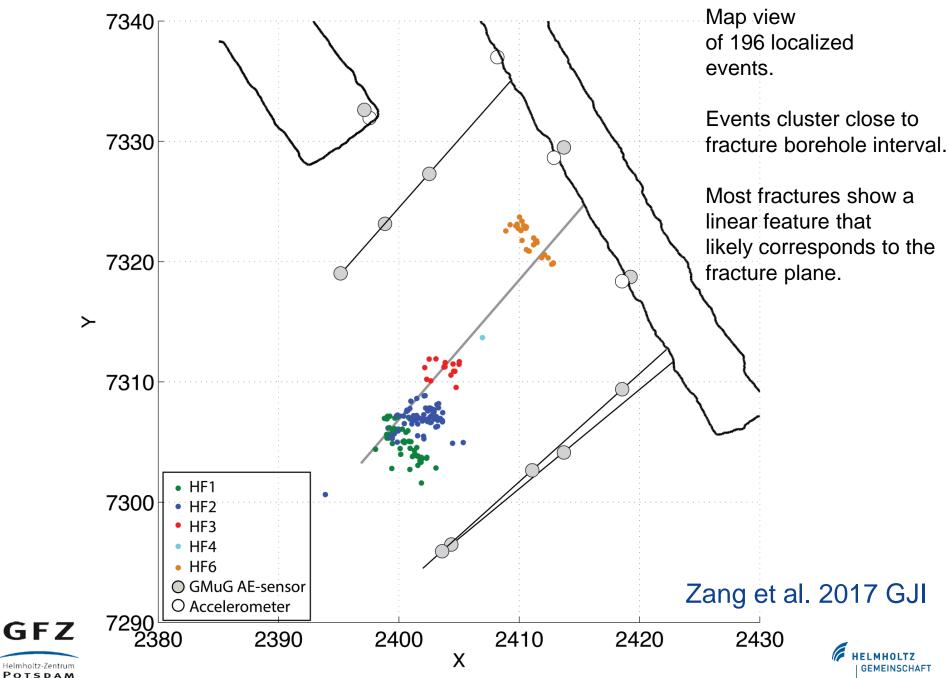


Number of events confirmed per fracture cycle. Conventional HF (green, blue and yellow) apparently produced significant more seismicity than others (FHF).

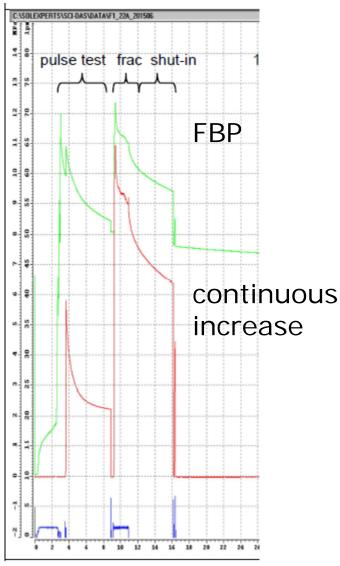
Zang et al. 2017 GJI



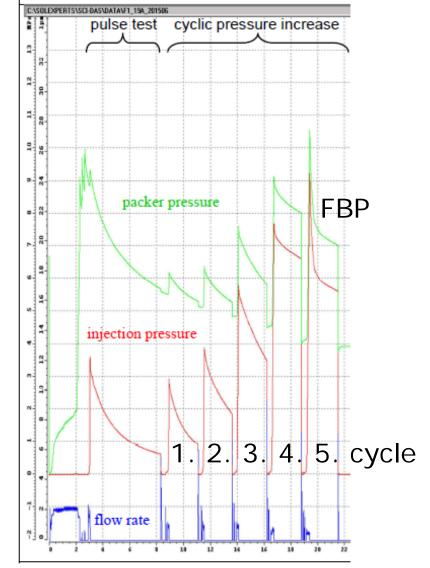
AE Results



Conventional hydraulic fracturing test at 22,5 m



Cyclic (progressive with depressurization phases) hydraulic fracturing test at 19,0 m



Zang et al. 2017 GJI





Outlook Pohang, South Korea 2017?

Operator: WP No: Status:

NexGeo 5 2 wells in 2016

| Foreseen Stimulation Techniques | Cyclic hydraulic stimulation (optional: multi- stage fracturing) |
|---------------------------------------|---|
| Type of Use | Provision of electricity |
| Soil Condition | Granodiorite formation |
| Production Horizon | Fractured granite/granodiorite |
| Upper Depth (m) | 4248 |
| Thickness (m) | >1000 |
| T (C°) | 140 |
| Salinity (g/l) | <1 |



Conclusions

- Cyclic stimulation in Groß Schönebeck induced very low seismicity
- Modelling based on Soultz parameters including the achieved productivity shows significant reduced induced seismicity by cyclic stimulation compared to continous stimulation
- Laboratory measurements (in Korea) and hydraulic fracturing in a mine in Äspo (Sweden) indicates based on the number of limited tests reduced number of seismic events and lower break down pressure by cyclic (progressive) stimulation
- Forthcoming in situ experiments will test upscaling of these findings and the achieved productivity





